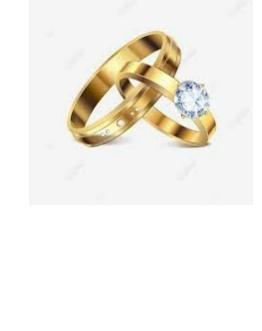
## RISHIRAJ DIAMOND



Finding your

Ring Size

Step 1

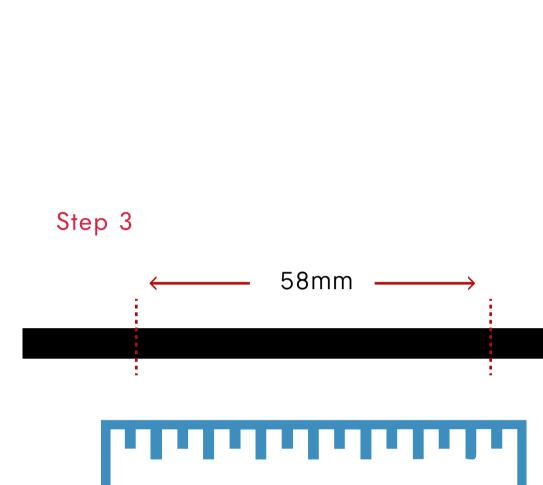
1. If you Don't have a Ring

A thin strip of paper, a pen and a ruler



Step 2

Mark the meeting point with a pen.



48.1 1.89 21 60.9

1.93

1.97

2

1.86

20

22

23

24

7

8

9

10

11

47.1

49.0

50.0

50.9

2.36

2.4

2.44

2.47

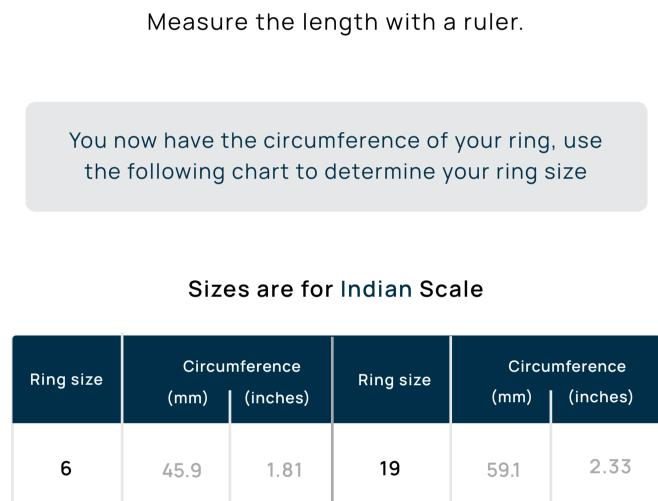
2.51

60.0

61.9

62.8

63.8



12	51.8	2.04	25	64.7	2.55		
13	52.8	2.08	26	66.0	2.6		
14	54.0	2.13	27	66.9	2.63		
15	55.0	2.16	28	67.9	2.67		
16	55.9	2.2	29	69.1	2.72		
17	56.9	2.24	30	70.1	2.76		
18	57.8	2.28					
2. If you Have a Ring  1. Place the ring 2. Measure the largest on the ruler. 3. Measure the distance from center between the inner edges of your ring.							
Inner							
Diameter							

 3
 13.2
 17
 18

 4
 13.9
 18
 18.4

You now have the inner diameter of your ring, use

the following chart to determine your ring size

Sizes are for Indian Scale

Ring size

15

16

19

20

23

24

25

Diameter

(in mm)

17.4

17.8

18.7

19

19.3

19.7

20

20.3

20.6

Diameter

(in mm)

12.7

13.2

14.2

14.4

15.4

15.7

16

Ring size

1

2

5

6

7

8

9

10

11

## 14.8 21 15 22

13 16.7 27 21.2	12	16.4	26	20.9
	13	16.7	27	21.2

<sup>\*</sup>The measurement of Length is in millimeter as per Legal Metrology Act, 2009. For Convenience of customers its

conversion to length value is also reflected